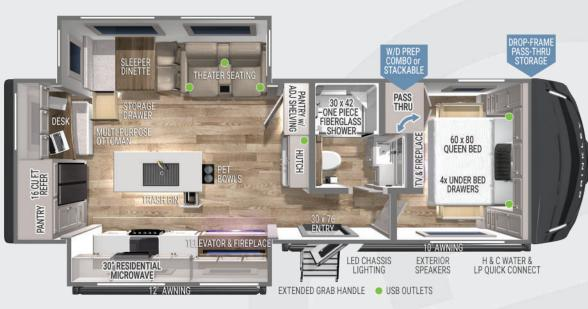
#### Standard Run MSRP \$89,009





#### SPECIFICATIONS:

- UVW 9,242 lbs.
- GVWR 12,395 lbs.
- Hitch Weight 890 lbs.
- Exterior Length 33' 11"
- Overall Height w/ AC 11' 7"
- Width 96"
- Interior Height 84"
- Slide Height 72.5"
- Axles Tandem 6,000 lbs.
- Wheels & Tires 16" E-Rated
- Fresh Water Capacity 62 gal
- Gray Water Capacity 80 True + 30 gal
- Black Water Capacity 40 gal
- Insulation Floors/Ceiling R40, Walls R9

### FEATURES:

- Sleeper Dinette w/ Storage Drawer
- Desk w/ Overhead Cabinet Storage
- Solid Surface Countertops
- Brinkley CraftSense™ Wood Trim Construction
- Premium Residential Cabinets & Drawers w/ Dovetail Joints
- Kitchen & Living Room Flush Floor Slides
- 18k Variable Speed Chill Cube Main AC & Bedroom AC
- Pull-Out Trash Bin w/ Utility Storage
- Large Pantry w/ Adjustable Shelves & Appliance Outlet
- · 13 Outlets & 3 Outlets w/ USB & USB-C
- Pet Feeder w/ Removable Pet Bowls
- 5,000 BTU Electric Fireplace in Bedroom
- Built-In Bedside Storage & Outlets w/ USB & USB-C
- Rockford Stereo w/ App Control + Subwoofer Prep

- Queen Bed w/ Residential 7" Memory Foam Mattress (60"x80") & Under-Bed Storage Drawers
- Under-Bed Locking Safe
- One-Piece Fiberglass Shower Surround w/ Seat
- Square Euro Frameless Windows w/ 6" Openings
- Integrated Window Screens & Insulated Blackout Blinds (No Valances)
- Brinkley Automotive-Grade Sealant Package
- Automotive-Grade Front Cap, Lights, & Lens
- Sleek Styling w/ Automotive-Grade Exterior Graphics
- 2 Hot/Cold Outdoor Showers (BOTH sides of coach)
- Tankless On-Demand Water Heater
- Heated Enclosed Underbelly (Circulated)
- Custom LP Box w/ Battery Storage

- One Touch Automatic Leveling System
- Drop Frame Chassis w/ Motion Lighting & Power Outlets
- Premium Utility Center w/ Retractable 65' Water Hose
- Industry First Brass Plumbing Connections
- Industry First Low Maintenance Roof
- Heated Tanks w/ Electric Waste Valves w/ Manual-Override
- E-Rated Hankook Tires & 16" Aluminum Custom Wheels
- Anti-Lock Brakes w/ Anti-Sway & Dynamic Brake Boost
- 370W Solar Panel w/ 60AMP MPPT Controller (Inverter Prep & Lithium Ready)

#### **FACTORY OPTIONS:**

• Dual Pane Windows \$1,731

Optional equipment & props may be shown. All content is subject to change without notice. Please consult with your dealer for current information.









#### **FEATURES:**

- Flip-Down Island Bar w/ Stools
- Solid Surface Countertops
- Brinkley CraftSense<sup>™</sup> Wood Trim Construction
- Premium Residential Cabinets & Drawers
  w/ Dovetail Joints
- Kitchen & Living Room Flush Floor Slides
- 18k Chill Cube Main AC & Bedroom AC
- Pull-Out Trash Bin w/ Utility Storage
- Large Pantry w/ Adjustable Shelves & Appliance Outlet
- 14 Outlets & 4 Outlets w/ USB & USB-C
- Pet Feeder w/ Removable Pet Bowls
- Stacked Rear Bunks w/ Double Mattresses (54"x74")
- Built-In Bedside Storage & Outlets w/ USB & USB-C
- Rockford Stereo w/ App Control + Subwoofer Prep

- One-Piece Fiberglass Shower Surround w/ Seat
- Square Euro Frameless Windows w/ 6" Openings
- Integrated Window Screens & Insulated Blackout Blinds (No Valances)
- Brinkley Automotive-Grade Sealant Package
- Automotive-Grade Front Cap, Lights, & Lens
- Sleek Styling w/ Automotive-Grade Exterior Graphics
- 2 Hot/Cold Outdoor Showers (BOTH sides of coach)
- Tankless On-Demand Water Heater
- Heated Enclosed Underbelly (Circulated)
- Drop Frame Chassis w/ Over 100 Cubic Feet of Exterior Storage (Accessible Campside) w/ Motion Lighting & Power Outlets
- Custom LP Box w/ Battery Storage

### **SPECIFICATIONS:**

- UVW 9,168 lbs.
- GVWR 11,995 lbs.
- Hitch Weight 870 lbs
- Exterior Length 34' 9"
- Overall Height w/ AC 11' 7"
- Width 96"
- Interior Height 84"
- Slide Height 72.5"
- Axles Tandem 6,000 lbs.
- Wheels & Tires 16" E-Rated
- Fresh Water Capacity 62 gal
- Gray Water Capacity 80 gal (True)
- Black Water Capacity 40 gal
- Insulation Floors/Ceiling R40, Walls R9
- One Touch Automatic Leveling System
- Premium Utility Center w/ Retractable 65' Water Hose
- Industry First Brass Plumbing Connections
- Industry First Low Maintenance Roof
- Heated Tanks w/ Electric Waste Valves w/ Manual-Override
- E-Rated Hankook Tires & 16" Aluminum Custom Wheels
- Anti-Lock Brakes w/ Anti-Sway & Dynamic Brake Boost
- 370W Solar Panel w/ 60AMP MPPT Controller (Inverter Prep & Lithium Ready)

For More Information, Photos, Videos

### **FACTORY OPTIONS:**

Dual Pane Windows \$1,731

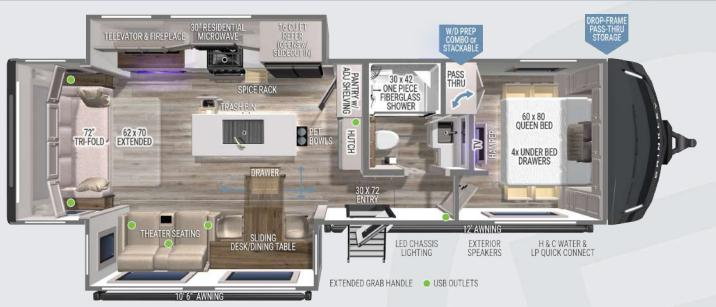


Optional equipment & props may be shown. All content is subject to change without notice. Please consult with your dealer for current information





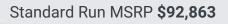
& Why Brinkley go to BrinkleyRV.com



#### **FEATURES:**

- Sliding Desk/Dining Table w/ Extending Leaves & Storage Drawer (Seats up to 4)
- 72" Trifold Sofa w/ 62"x70" Sleeper
- Solid Surface Countertops
- Brinkley CraftSense<sup>™</sup> Wood Trim Construction
- Premium Cabinets & Drawers w/ Dovetail Joints
- Kitchen & Living Room Flush Floor Slides
- 18k Chill Cube Main AC & Bedroom AC
- Pull-Out Trash Bin w/ Utility Storage
- Large Pantry w/ Adjustable Shelves & Appliance Outlet
- 14 Outlets & 4 Outlets w/ USB & USB-C
- Queen Bed w/ Residential 7" Memory Foam Mattress (60"x80") & Under-Bed Storage Drawers
- Under-Bed Locking Safe
- Pet Feeder w/ Removable Pet Bowls

- Rockford Stereo w/ App Control + Subwoofer Prep
- Built-In Bedside Storage & Outlets w/ USB & USB-C
- 5,000 BTU Electric Fireplace in Bedroom
- One-Piece Fiberglass Shower Surround w/ Seat
- Square Euro Frameless Windows w/ 6" Openings
- Integrated Window Screens & Insulated Blackout Blinds (No Valances)
- Brinkley Automotive-Grade Sealant Package
- Automotive-Grade Front Cap, Lights, & Lens
- Sleek Styling w/ Automotive-Grade Exterior Graphics
- 2 Hot/Cold Outdoor Showers (BOTH sides of coach)
- Tankless On-Demand Water Heater
- Heated Enclosed Underbelly (Circulated)
- Custom LP Box w/ Battery Storage
- One Touch Automatic Leveling System



#### SPECIFICATIONS:

- UVW 10,297 lbs.
- GVWR 13,495 lbs.
- Hitch Weight 989 lbs
- Exterior Length 34' 11"
- Overall Height w/ AC 11' 9"
- Width 96"
- Interior Height 84"
- Slide Height 72.5"
- Axles Tandem 7,000 lbs.
- Wheels & Tires 16" G-Rated
- Fresh Water Capacity 62 gal
- Gray Water Capacity True 75 gal
- Black Water Capacity 45 gal
- Insulation Floors/Ceiling R40, Walls R9
- Drop Frame Chassis w/ Over 100 Cubic Feet of Exterior Storage (Accessible Campside) w/ Motion Lighting & Power Outlets
- Premium Utility Center w/ Retractable 65' Water Hose
- Industry First Brass Plumbing Connections
- Industry First Low Maintenance Roof
- Heated Tanks w/ Electric Waste Valves w/ Manual-Override
- G-Rated Hankook Tires & 16" Aluminum Custom Wheels
- Anti-Lock Brakes w/ Anti-Sway & Dynamic Brake Boost
- 370W Solar Panel w/ 60AMP MPPT Controller (Inverter Prep & Lithium Ready)

### **FACTORY OPTIONS:**

• Dual Pane Windows \$1,731



Optional equipment & props may be shown. All content is subject to change without notice. Please consult with your dealer for current information.





For More Information, Photos, Videos & Why Brinkley go to **BrinkleyRV.com** 



30" RESIDEN MICROWA

SPICE RACK

DRAWER

SLIDING DESK/DINING TABLE

8

TRASH BI



- UVW 10,961 lbs.
- GVWR 14,495 lbs.
- Hitch Weight 1,086 lbs.
- Exterior Length 37' 10"
- Overall Height w/ AC 11' 9"
- Width 96"
- Interior Height 84"
- Slide Height 72.5"
- Axles Tandem 7.000 lbs.
- Wheels & Tires 16" G-Rated
- Fresh Water Capacity 62 gal
- Gray Water Capacity 75 True + 30 gal
- Black Water Capacity 45 gal
- Insulation Floors/Ceiling R40, Walls R9

**FEATURES:** 

REAR STORAGE COMPARTMEN

- Sliding Desk/Dining Table w/ Extending Leaves & Storage Drawer (Seats up to 4)
- 72" Trifold Sofa w/ 62"x70" Sleeper

72" TRI-FOLD

62 x 70 EXTENDED

THEATER SEATING

10' 6" AWNII

- Solid Surface Countertops
- Brinklev CraftSense<sup>™</sup> Wood Trim Construction
- Premium Residential Cabinets & Drawers w/ Dovetail Joints
- Kitchen & Living Room Flush Floor Slides
- 18k Chill Cube Main AC & Bedroom AC
- Pull-Out Trash Bin w/ Utility Storage
- Large Pantry w/ Adjustable Shelves & Appliance Outlet
- Pet Feeder w/ Removable Pet Bowls
- Washer/Dryer Prep (Combo or Side by Side)

- Rockford Stereo w/ App Control + Subwoofer Prep
- One-Piece Fiberglass Shower Surround w/ Seat

PASS

30 x 42

ONE PIECE

FIBERGLASS

SHOWER

LED CHASSIS

LIGHTING

EXTENDED GRAB HANDLE 
 USB OUTLETS

60 x 80

QUEEN BED

OPTIONAL

70 x 80 KING BED

DDEN STORAG

EXTERIOR

SPEAKERS

WARDROBES

H & C WATER &

LP QUICK CONNECT

- Square Euro Frameless Windows w/ 6" Openings
- Integrated Window Screens & Insulated Blackout Blinds (No Valances)
- Brinkley Automotive-Grade Sealant Package
- · Automotive-Grade Front Cap, Lights, & Lens
- Sleek Styling w/ Automotive-Grade Exterior Graphics
- 2 Hot/Cold Outdoor Showers (BOTH sides of coach)
- Tankless On-Demand Water Heater
- Heated Enclosed Underbelly (Circulated)
- Custom LP Box w/ Battery Storage
- One Touch Automatic Leveling System

- Drop Frame Chassis w/ Motion Lighting & Power Outlets
- Premium Utility Center w/ Retractable 65' Water Hose
- Industry First Brass Plumbing Connections
- Industry First Low Maintenance Roof
- Heated Tanks w/ Electric Waste Valves (Manual-Override)
- G-Rated Hankook Tires & 16" Aluminum Custom Wheels
- Anti-Lock Brakes w/ Anti-Sway & Dynamic Brake Boost
- 370W Solar Panel w/ 60AMP MPPT Controller (Inverter Prep & Lithium Ready)

#### FACTORY OPTIONS:

- Dual Pane Windows \$1,731
- King Bed \$0



ADJ SHELVING

HUTCH

ENTRY





